

Charcoal Grey (pms 7540)

Graphite *

Dark Brown (pms 412)

Black (pms 6)

White

Cement (pms 422)

Driftwood (pms 416)

Vintage Silver (pms 877)

Durable 1/8" or 1/4" Clear Non Glare Acrylic - Impact and Mar Resistant

Back Painted for Superior Resistance to Fading or Scratching

Premium Laminates are Bonded to an 1/8" or 1/4" Acrylic Backer

CNC Routed Edges for a Clean Smooth Finish (edges are not painted)

1/32" Precision Cut Out Tactile Lettering is Bonded to the Surface with 3M VHB

- Clear Braille is Embedded into the Sign Surface

Beige (pms 7503)

Taupe (pms 410)

Cinder (pms 411)

Vintage Gold * (pms 464)

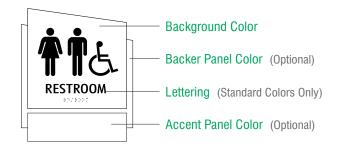
Non-Tactile Logos and Lettering are Digitally Printed Directly to the Sign Surface

Ash (pms 7527)

Sandalwood (pms 4685)

Parchment (pms 7528)

Red (pms 187)



Good contrast is required between the

background color and lettering color. Close PMS

equivalents are listed after each color. Actual sign

colors may vary from displayed colors below.

Standard Colors



Hunter Green (pms 5535)


Blueberry (pms 654)

Premium Laminates

Additional Cost



Satin Anodized Aluminum



Photoluminescent



Wilsonart Kensington Maple



Wilsonart Fonthill Pear



Wilsonart Wild Cherry

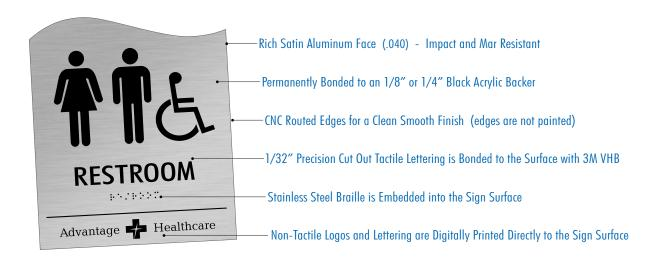
Modified Acrylic

Interior and Exterior



Satin Aluminum

Interior Only



See Previous
Page for
Color Options

Woodgrain Laminates

Interior Only



Full Color Digital Image

Interior Only

